Impact Factor Value 4.046 National Conference on "Recent Advances in Engineering and Technology" SAMMANTRANA 19 Organized by Government College of Engineering, Nagpur International Journal of Innovations in Engineering and Science, Vol 4 No.8, 2019 www.ijies.net

# **An Overview of Microbial Induced Calcite Precipitation in Soil Improvement**

Ms. R. B. Wath<sup>1</sup>, Dr. S. S. Pusadkar<sup>2</sup>

<sup>1</sup>Assistant Professor, Sipna College of Engineering & Technology, Amravati, India, 444607 <sup>2</sup>Professor Government College of Engineering, Jalgaon, India, 425002

Abstract – The various methods are in practiced for improving the properties of soil such as flyash stabilization, cement stabilization, lime stabilization, chemical stabilizers have an adverse effect on the environment and economy. Mechanical stabilization could have been a reasonable alternative; however, these techniques consume more energy with little economic benefit. Hence, researchers are in search of a sustainable alternative to overcome these drawbacks. Microbial Induced Calcium Carbonate Hence. Precipitation (MICP) is an eco-friendly and sustainable alternative where microbes play a major role to strengthen soils by precipitating calcium carbonate. . This paper aims to study of different microbial, their microbiological processes and their geotechnical applications to enhance the properties of soil. The microbial enhances the shear strength while it reduces permeability and settlements of soil. The microbiological processes include calcite precipitation, mineral transformation and different pathways. The bio-clogging and bio-cementation will enhance the properties of cohesionless soil. This paper review, the geotechnical applications of cementation of sands to enhance bearing capacity and liquefaction resistance, sequestration of carbon, soil erosion control, groundwater flow control, and remediation of soil.

Keywords- MICP, Bioclogging, Biocementation

# **INTRODUCTION**

In recent years, use of Microbial Induced Calcite Precipitation technique is to alter the engineering properties, is gaining attention as a versatile and green method of soil improvement. When a soil is treated using MICP technique, microbial induced calcite bridges adjacent soil particles, cementing soil particles together. The precipitation of calcite between particle-particle also helps in reducing the permeability, compressibility and increasing soil strength. Calcite mineralization can occur

as a by-product of microbial metabolic activity such as photosynthesis, urea hydrolysis, sulfate reduction and iron reduction. During these different metabolic processes, the alkalinity or pH of the system increases, favoring the calcite precipitation. The MICP process regulated mainly by four key factors (i) concentration of calcium ion (ii) concentration of dissolved inorganic carbon (iii) pH (iv)availability of nucleation sites. In addition, several environmental parameters such as salinity, temperature, geometric compatibility of bacteria etc. may also govern performance of calcite precipitation (Ng-Wei Soon 2014).

## MICROBIALLY INDUCED CARBONATE PRECIPITATION

Microbially induced carbonate precipitation (MICP) gained interest in the last 20 years, in particular with regard to the potential application of soil improvement ornamental and decayed stone production. Microorganisms can influence calcium carbonate precipitation by changing almost all the parameters described above. Mainly four groups of microorganisms are seen to be involved in the process

(i) Photosynthetic organisms — such as cyanobacteria and algae

(ii) Sulphate reducing bacteria — that are responsible for dissimilatory reduction of sulphates

(iii) Organisms utilizing organic acids

(iv) Organisms that are involved in the nitrogen cycle either ammonification of amino acids/ nitrate reduction/ hydrolysis of urea (Stocks-Fischer et al., 1999)

#### **TYPE OF BACTERIA**

The type of bacteria is essential for urease production, and therefore, many bacteria with ureasic activity have been studied; however, strains of the Bacillus group are the most commonly used in MICP. For example, S. pasteurii has been used for remediation, heavy metal

# Impact Factor Value 4.046 National Conference on ''Recent Advances in Engineering and Technology'' SAMMANTRANA 19 Organized by Government College of Engineering, Nagpur International Journal of Innovations in Engineering and Science, Vol 4 No.8, 2019 www.ijies.net

contamination, concrete remediation and soil improvement (Li, Chen & Burne, 2013; Whiffin, van Paassen & Harkes, 2007, Dhami et al., 2014; Soon, Lee, Khun, & Ling, 2013, Sandra Patricia Chaparro-Acuña 2018).

#### MICROBIOLOGICAL MECHANISM

The mechanisms for microbiological applications to geotechnical engineering can be divided into two main categories: bioclogging and biocementation. Bioclogging is a process where the soil void is filled by the product from microbial-induced biochemical process. Biocementation is to enhance the strength and stiffness properties of sand and rocks by introducing bacteria and cementation reagents into the soil. Microbial Cementation mechanism as shown in Fig. 1.

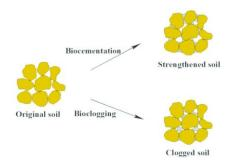


Fig. 1 - Cementation Mechanism of Bio-cement

## Permeability

Van Paassen (2009) reported 60% reduction in the initial permeability of biotreated soils at approximately 100 kg/m<sup>3</sup> CaCO<sub>3</sub> precipitation, whereas Ivanov et al. (2010) recorded a permeability reduction of 50–99% using 1 M cementation solution. Al Qabany and Soga (2013) used 0. 5 M cementation solution and found a reduction of 20% in the initial permeability value at 2% CaCO<sub>3</sub> precipitation. Ivanov and Chu (2008) introduced the concept of bioclogging, by filling the pores with the cementing agent (CaCO<sub>3</sub>) derived from bacteria. Their results showed a significant permeability reduction (5 x  $10^{-5}$  m/s to  $1.4 \times 10^{-7}$  m/s).

#### Porosity

Porosity is the amount of voids in a material. Victoria et al. (2007) characterized the effectiveness of cementation in terms of the porosity of cemented sand samples and its reduction, and found that the porosity was decreased to 90% after MICP treatment. Tagliaferri et al. (2011) used X-ray imaging and quantitative a 3D digital image analysis to analyze the crushed biocemented bonds and found that the overall porosity of biocemented soil was reduced to 30%.

## Stiffness

It was found that the strength and stiffness of cemented materials increase with the increase of the amount of cementing material in the soil matrix Rahim et al. (2014) and Montoya and DeJong (2015) studied the effect of biocementation on stress–strain behavior of biotreated sand and found that the stiffness was greatly improved with the increase of MICP cementation (i.e. CaCO<sub>3</sub> content).

#### Shear Strength

Shear strength is the magnitude of shear stress that a soil can sustain and depends strictly on the shear strength parameters of soil including the cohesion (c) and friction angle ( $\Phi$ ). Montova and DeJong (2015) observed that the shear strength of MICP treated sand was dramatically improved with the increase in MICP cementation. Cheng et al. (2013) also discussed the cohesion and friction angle of biocemented soil samples treated under different degrees of saturation and showed that at lower saturation degree, the precipitated  $CaCO_3$ crystals contributed more to improving the soil cohesion than the friction angle. In contrast, Chou et al. (2011) reported a large increase in soil friction angle but a small increase in soil cohesion was detected for almost all treated samples using MICP which was catalyzed by three conditions of Sporosarcina pasteurii (growing, resting and dead cells).

#### **Unconfined Compressive Strength (UCS)**

The unconfined compressive strength (UCS) is the most commonly used test to describe the strength of biocemented soils, as reported by many researchers (Cheng et al. 2013; Harkes et al. 2010; Ivanov et al. 2015; Whiffin et al. 2007; Zhao et al. 2014). Available results in the literature reported that the lowest recorded UCS value was 150 kPa, whereas the highest value was 34 MPa, at different MICP treatments (Whiffin 2004). Yasuhara et al. (2011) used the enzyme of urease to induce calcite precipitation and they found the UCS of urease-treated sand in the range of 400–1,600 kPa. Rahim et al. reported that greater improvement in UCS was achieved (50 to 240 kPa)

#### Microstructure

# Impact Factor Value 4.046 National Conference on ''Recent Advances in Engineering and Technology'' SAMMANTRANA 19 Organized by Government College of Engineering, Nagpur International Journal of Innovations in Engineering and Science, Vol 4 No.8, 2019 www.ijies.net

Cheng et al. (2013) found that not all CaCO<sub>3</sub> crystals precipitated in the sand pores necessarily contribute to the shear strength of biocemented soil but rather the crystals forming the effective bridges that link the sand grains together at the inter-particle level. DeJong et al. (2010) presented a clear explanation in relation to the distribution alternatives of CaCO<sub>3</sub> precipitation within the pore spaces, as shown in Fig. 2. This includes the "uniform" distribution which means an equal thickness of CaCO<sub>3</sub> precipitation around the soil particles, producing a relatively small bonding between the sand grains, and "preferential" distribution which indicates the particle to particle contacts of CaCO<sub>3</sub> precipitation at which the CaCO<sub>3</sub> crystals contribute to the soil improvement. Fig. 3 shows a schematic diagram of the above mentioned two different CaCO3 distributions within the soil pore spaces.




Fig. 2-Scanning electron microscopy (SEM) image showing the effective bridge formation.

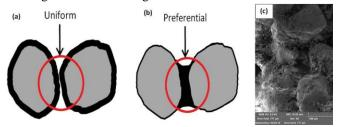


Fig. 3-Different CaCO3 distribution within the pore spaces: (a) uniform; (b) preferential distributions (DeJong et al. 2010); and (c) actual distribution.

# APPLICATIONS OF MICROBIAL IN GEOTECHNICAL ENGINEERING (Wath and Pusadkar, 2016)

The microbial can be widely used in soil improvement in various ways. In most of process injection mode can be used for bacteria intrusion while in some cases mixing with soil can be taken place before placing in position. Some of the areas where improvement needs are,

- Reinforcing or stabilizing soil to facilitate the stability of tunnels or underground constructions;
- Increasing the bearing capacity of piled or nonpiled foundations;
- Reducing the liquefaction potential of soil;
- Treating pavement surface;
- Strengthening tailings dams to prevent erosion and slope failure;
- Binding of the dust particles on exposed surfaces to reduce dust levels;
- Increasing the resistance of offshore structures to erosion of sediment within or beneath gravity foundations and pipelines;
- Stabilizing pollutants from soil by the binding;
- Controlling erosion in coastal area and rivers

#### CONCLUSION

- MICP treatment has high potential for improving the engineering, mechanical and physical properties of biocemented sand.
- The envisioned applications of MICP have selfhealing of soil, slope stabilization, settlement reduction and erosion control as well as liquefaction prevention.
- Urea hydrolysis is the most preferred CaCO<sub>3</sub> precipitation mechanism because it can be easily controlled and possesses about 90% of CaCO<sub>3</sub> production efficiency in a short period of time.
- The use of microbials for improvement of soil characteristics is not only very cost effective method but also eco-friendly method.
- It is required to observe the performance of microbial treated soil in field or real engineering problem.
- It will also need to ensure the retention capacity, environmental effect of gained strength and lifelong serviceability.

## REFERENCES

- Achal V, Mukherjee A. "A review of microbial precipitation for sustainable construction". Constr Build Mater 93:1224–1235, 2015.
- [2] Al-Thawadi SM. "High strength in-situ biocementation of soil by calcite precipitating locally isolated ureolytic bacteria". PhD Thesis, Murdoch University, Perth, WA, p272, 2008.
- [3] Al-Thawadi SM., "Ureolytic bacteria and calciumcarbonate formation as a mechanism of strength enhancement of sand". J Adv Sci Eng Res 1: pp 98–114, 2011.

Impact Factor Value 4.046

# National Conference on "Recent Advances in Engineering and Technology" SAMMANTRANA 19 Organized by Government College of Engineering, Nagpur International Journal of Innovations in Engineering and Science, Vol 4 No.8, 2019

#### www.ijies.net

- [4] Al-Thawadi SM, Cord-Ruwisch R. "Calcium carbonate crystals formation by ureolytic bacteria isolated from australian soil and sludge". J Adv Sci Eng Res 2:12–26, 2012.
- [5] Al Qabany A, Soga K. "Effect of chemical treatment used in micp on engineering properties of cemented soils". G\_eotechnique 63(4): pp 331–339, 2013.
- [6] Al Qabany A, Soga K, Santamarina C. "Factors affecting efficiency of microbially induced calcite precipitation". J Geotech Geoenviron Eng 138(8): pp 992–1001, 2012.
- [7] Burbank MB, Weaver TJ, Green TL, Williams BC, Crawford RL. "Precipitation of calcite by indigenous microorganisms to strengthen liquefiable soils". Geomicrobiol J 28(4): pp 301–312, 2011.
- [8] Burbank MB, Weaver TJ, Williams BC, Crawford RL. 2012. "Urease activity of ureolytic bacteria isolated from six soils in which calcite was precipitated by indigenous bacteria". Geomicrobiol J 29(4):389–395
- [9] Cheng L. "Innovative ground enhancement by improved microbially induced CaCO3 precipitation technology". PhD Thesis, Murdoch University, Perth, WA, p252, 2012.
- [10] Cheng L, Cord-Ruwisch R. "In situ soil cementation with ureolytic bacteria by surface percolation". Ecol Eng 42: pp 64– 72, 2012.
- [11] Cheng L, Cord-Ruwisch R. "Selective enrichment and production of highly urease active bacteria by non-sterile (open) chemostat culture". J Ind Microbiol Biotech 40(10):pp 1095–1104, 2013.
- [12] Cheng L, Cord-Ruwisch R. "Upscaling effects of soil improvement by microbially induced calcite precipitation by surface percolation". Geomicrobiol, J 31(5):396–406, 2014.
- [13] Cheng L, Cord-Ruwisch R, Shahin MA. "Cementation of sand soil by microbially induced calcite precipitation at various degrees of saturation". Geotech J 50(1): pp 81–90, 2013.
- [14] Cheng L, Shahin MA, Cord-Ruwisch R. "Bio-cementation of sandy soil using microbially induced carbonate precipitation for marine environments". Geotechnique 64(12): pp 1010–1013, 2014a.
- [15] Cheng L, Shahin MA, Cord-Ruwisch R, Addis M, Hartanto T, Elms C. "Soil stabilisation by microbial-induced calcite precipitation (micp): investigation into some physical and environmental aspects". Proceedings of the 7th International Congress on Environmental Geotechnics, Melbourne, Australia, pp1105–1112, 2014.
- [16] Chu J, Ivanov V, Naeimi M, Stabnikov V, Liu H-L. "Optimization of calcium-based bioclogging and biocementation of sand", Acta Geotechnica 9(2):277–285, 2013.
- [17] Chu J, Stabnikov V, Ivanov V, Li B. "Microbial method for construction of an aquaculture pond in sand". G\_eotechnique 63(10):871–875, 2013.
- [18] Dejong JT, Burbank M, Kavazanjian E, Weaver T, Montoya BM, Hamdan N, Bang SS, Esnault-Filet A, Tsesarsky M, Aydilek A, Ciurli S, Tanyu B, Manning DAC, Larrahondo J, Soga K, Chu J, Cheng X, Kuo M, Al Qabany A, Seagren EA, Van Paassen LA, Renforth P, Laloui L, Nelson DC, Hata T, Burns S, Chen CY, Caslake LF, Fauriel S, Jefferis S, Santamarina JC, Inagaki Y, Martinez B, Palomino A. "Biogeochemical processes and geotechnical applications: progress, opportunities and challenges". Geotechnique 63(4):287–301, 2013.
- [19] DeJong JT, Martinez BC, Ginn TR, Hunt C, Major D, Tanyu B. "Development of a scaled repeated five-spot treatment model for examining microbial induced calcite precipitation feasibility in field applications". Geotech Test J 37(3):1–12, 2014.

- [20] DeJong JT, Mortensen BM, Martinez BC, Nelson DC. "Biomediated soil improvement". Ecol Eng 36(2):197–210, 2010.
- [21] DeJong JT, Soga K, Banwart SA, Whalley WR, Ginn TR, Nelson DC, Mortensen BM, Martinez BC, Barkouki T. "Soil engineering in vivo: harnessing natural biogeochemical systems for sustainable, multi-functional engineering solutions". J Royal Soc Inter 8(54):1–15, 2011.
- [22] Dhami NK, Reddy MS, Mukherjee A. "Biomineralization of calcium carbonates and their engineered applications: a review". Frontiers Microb 4:1–13, 2013.
- [23] Ivanov V, Chu J. "Applications of microorganisms to geotechnical engineering for bioclogging and biocementation of soil in situ". Rev Environ Sci Bio/Technol 7(2):139–153, 2008.
- [24] Lee ML, Ng WS, Tanaka Y. "Stress-deformation and compressibility responses of bio-mediated residual soils". Ecol Eng 60:142–149, 2013.
- [25] Ng WS, Lee ML, Hii SL. "An overview of the factors affecting microbial- induced calcite precipitation and its potential application in soil improvement". World Acad Sci Eng Technol 6(2), pp 683–689, 2012.
- [26] Ng WS, Lee ML, Tan CK, Hii SL. "Factors affecting improvement in engineering properties of residual soil through microbial-induced calcite precipitation". J Geotech Geoenviron Eng 140(5):04014006. doi: 10.1061/(ASCE)GT.1943-5606.0001089, 2014.
- [27] Pusadkar S. S., "Swelling and Shrinkage Characteristics of Biologically Treated Black Cotton Soil, National Conference on 'Geo-Environmental Issues and Sustainable Urban Development' (GEN-2014), October 11-12, 2014, MNNIT Allahabad, (2014).
- [28] Rebata-Landa V. "Microbial activity in sediments: effects on soil behavior" PhD Thesis, Georgia Institute of Technology, Atlanta, GA, 173, 2007.
- [29] Rong H, Li L, Qian C. "Influence of number of injections on mechanical properties of sandstone cemented with microbe cement". Adv Cem Res 25(6): pp 307–313, 2013.
- [30] Rong H, Qian C-X, Li L-Z. "Study on microstructure and properties of sandstone cemented by microbe cement". Constr Build Mater 36, pp 687–694, 2012.
- [31] Rong H, Qian C, "Cementation of loose sand particles based on biocement". J Wuhan Univof Technol-Mater Sci 29(6): pp 1208– 1212, 2014.
- [32] Van Paassen L. "Biogrout: ground improvement by microbially induced carbonate precipitation". PhD Thesis, Delft University of Technology, Delft, Netherlands, p203, 2009.
- [33] Wath R. B., and Pusadkar S. S. (2016), "Soil Improvement Using Microbial: A Review", Preceeding of Indian Geotechnical Conference (2016), IIT Madras.
- [34] Wei S, Cui H, Jiang Z, Liu H, He H, Fang N. "Biomineralization processes of calcite induced by bacteria isolated from marine sediments". Braz J Microbiol 46(2): pp 455–464, 2015.
- [35] Whiffin VS. "Microbial CaCO<sub>3</sub> precipitation for the production of biocement". PhD Thesis, Murdoch University, Perth, WA, p162, 2004.
- [36] Whiffin VS, van Paassen LA, Harkes MP. "Microbial carbonate precipitation as a soil improvement technique". Geomicrobiol J 24(5): pp 417–423, 2007.
- [37] Yasuhara H, Neupane D, Hayashi K, Okamura M. "Experiments and predictions of physical properties of sand cemented by enzymatically induced carbonate precipitation". Soils Found 52(3): pp 539–549, 2012.

#### e-ISSN: 2456-3463

# Impact Factor Value 4.046 National Conference on ''Recent Advances in Engineering and Technology'' SAMMANTRANA 19 Organized by Government College of Engineering, Nagpur International Journal of Innovations in Engineering and Science, Vol 4 No.8, 2019 www.ijies.net

- [38] Zhang L, Zhao M, Shi C, Zhao H. "Settlement calculation of composite foundation reinforced with stone columns". Int J Geomech 13(3): pp 248–256, 2013.
- [39] Zhao Q, Li L, Li C, Li M, Amini F, Zhang H. "Factors affecting improvement of engineering properties of micp-treated soil catalyzed by bacteria and urease". J Mater Civ Eng 26 (12), 2014.
- [40] Veaceslav Spinu "Gh. Asachi" Technical University of Iasi Romania Techniques. A K Peters, Ltd, MA, USA.
- [41] Ioan Doroftei; Victor Grosu and Veaceslav Spinu; "Omnidirectional mobile robot- Design and Implimentation" from "Gh.Asachi" Technical university of lasi, Romania.